

N-type i-TOPCon

DUAL GLASS MONOCRYSTALLINE MODULE

TSM-XXXNEG9R.25 430-455W

455W/MAXIMUM POWER OUTPUT

22.8%/





High Customer Value

- Full black, designed with aesthetics in mind, suitable for residential and C&I roofton
- Perfect size and low weight for handling and installation
- Compatible with mainstream inverters and diverse mounting systems
- Mechanical test load up to 5400 Pa front side and 4000 Pa back side



High reliability with light double glass

- Less prone to micro-cracks and scratches on the back side
- Excellent fire rating, weather resistance, sustainable in harsh environments and extreme weather conditions
- Fire rating Class C , Safety Class II
- Up to 25 years product warranty and 30 years power warranty



High power up to 455W

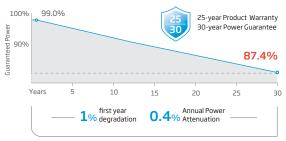
- Up to 22.8% module efficiency, on 210 innovative platform
- Patented i-TOPCon technology with continuous efficiency improvement, including contact resistance reduction, rear reflection enhancement and edge quality repairment



High energy yield

- Excellent low irradiation performance, validated by 3rd party
- Lower temperature efficient (-0.29%/°C) and lower working temperature

Performance Warranty



* Please refer to Limited Warranty Supplement that applies to the TSM-***NEG9R.25,Products supplied and installed within Australia & New Zealand)

Comprehensive Products and System Certificates

IEC61215/IEC61730

ISO 9001: Quality Management System

ISO 14001: Environmental Management System ISO14064: Greenhouse Gases Emissions Verification

ISO45001: Occupational Health and Safety Management System

ISO14025: Environmental Product Declaration



















ELECTRICAL DATA (STC) TSM-XXXNEG9R.25 (XXX=430-455)				
Peak Power Watts-PMAX(Wp)*	430	435	440	445	450	455
Power Selection (W)			0 ~	· +5		
Maximum Power Voltage-VMPP (V)	43.2	43.6	44.0	44.3	44.6	45.0
Maximum Power Current-IMPP (A)	9.96	9.99	10.01	10.05	10.09	10.11
Open Circuit Voltage-Voc (V)	51.4	51.8	52.2	52.6	52.9	53.4
Short Circuit Current-Isc (A)	10.59	10.64	10.67	10.71	10.74	10.77
Module Efficiency η m (%)	21.5	21.8	22.0	22.3	22.5	22.8

STC: Irradiance 1000W/m², Cell Temperature 25°C, Air Mass AM1.5. *Measuring tolerance: Pmax \pm 3%, Voc \pm 3% and Isc \pm 4%

ELECTRICAL DATA (NOCT	-)					
Peak Power Watts-PMAX(Wp)	329	333	337	341	344	348
Maximum Power Voltage-VMPP (V)	40.7	41.0	41.4	41.7	42.0	42.3
Maximum Power Current-IMPP (A)	8.08	8.12	8.14	8.17	8.19	8.22
Open Circuit Voltage-Voc (V)	48.7	49.1	49.5	49.9	50.2	50.6
Short Circuit Current-Isc (A)	8.54	8.58	8.60	8.63	8.66	8.68

NOCT: Irradiance at 800 W/m², Ambient Temperature 20°C, Wind Speed 1 m/s.

°C≣ TEMPERATURE RATINGS

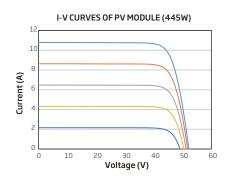
NOCT (Nominal Operating Cell Temperature)	43°C (±2°C)
Temperature Coefficient of PMAX	- 0.29% /°C
Temperature Coefficient of Voc	- 0.24% /°C
Temperature Coefficient of Isc	0.04% /℃

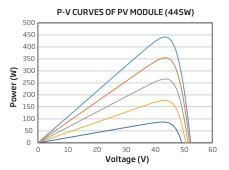
Due to different testing methods, the actual performances might differ from the declared specifications.

MAXIMUM RATINGS

Operational Temperature	-40~+70°C
Maximum System Voltage	1500V DC (IEC)
Max Series Fuse Rating	25A

CURVES OF PV MODULE





◯ MECHANICAL DATA

Solar Cells	N-type i-TOPCon Monocrystalline
No. of cells	144 cells
Module Dimensions	1762×1134×30 mm (69.37×44.65×1.18 inches)
Weight	21.8 kg (48.06lb)
Front Glass	1.6 mm (0.06 inches), AR Coating Heat Strengthened Glass
Back Glass	1.6 mm (0.06 inches), Heat Strengthened Glass
Frame	30mm(1.18 inches) Anodized Aluminium Alloy, Black
J-Box	IP 68 rated
J-Box Cables	Photovoltaic Technology Cable 4.0mm² (0.006 inches²) Length: 1100/1100 mm(43.3/43.3 inches)
	Photovoltaic Technology Cable 4.0mm² (0.006 inches²)

